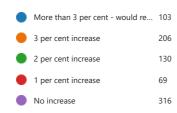
Isle of Wight Council Budget Consultation 2024/25

824 Responses

06:56 Average time to complete

Closed Status

1. Given the financial challenges the council faces, and inflation running at around 4 per cent, should we increase council tax or make even deeper cuts to services?



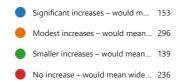


2. With overall demand and complexity and therefore cost of Adult Social Care rising steeply by more than general inflation, do you support raising an adult social care levy on council tax at the 2 per cent expected by the Government?





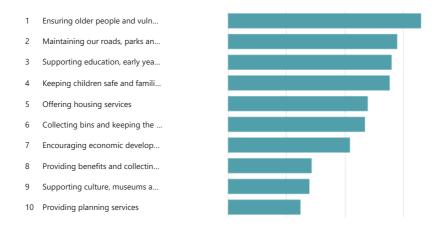
3. In addition to council tax and business rates, the council raises funds from a wide range of services which are classified as discretionary (we aren't required to provide them legally but do so because of their value to the community). In order to close the funding gap, would you prefer to see an increase in charges or reduced levels of those services?





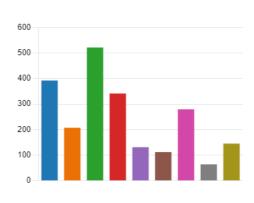
4. Where do you think we should prioritise any remaining funds? Please rank your answers with 1 being the most important to you, and 10 being the least.

Please drag your answer choices or use the **up** and **down** arrows when you hover over an answer selection.

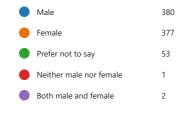


5. So far we have asked you about your priorities for our day to day services. We also have to budget for one off projects. Which of the following do you think the council should spend this budget on? (Please select a maximum of three)



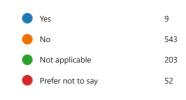


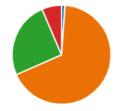
6. Which of the following options best describes how you think of yourself?



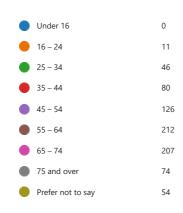


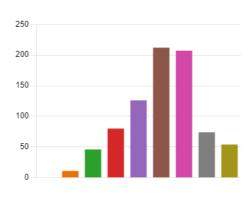
7. Are you currently pregnant or have recently given birth?



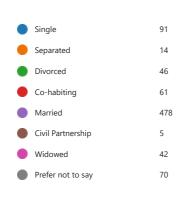


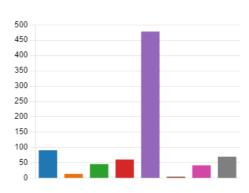
8. Which of these age groups do you belong to?






9. What is your marital status?

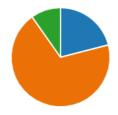




10. Please tell us if you consider yourself to have a disability, or a long-term illness, physical or mental health conditions?

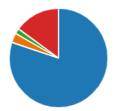
(The Disability Discrimination Act 1995 and the Equality Act 2010 define a person as disabled if they have a physical or mental impairment, which has a substantial and long term effect (i.e. has lasted or is expected to last at least 12 months) and has an adverse effect on the persons ability to carry out normal day to day activities)






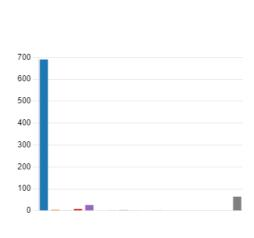
11. Which of the following options best describes how you think of yourself?





12. How would you describe your ethnic group?





13. Do you have a religious belief?





14. If yes, please specify:

211 Responses

Latest Responses

○ Update

moral beliefs
Buddhist beliefs
beliefs
belief in life
Cof E
Cof E
Cof E
Christian way
Cof E
Christian way
Cof E
Christian way
Cof E
Christian way
Cof E
Church of England
Cof E
Christian way
Cof E
Church of England
Cof E
Christian way
Cof E
Church of England
Cof E
Christian way
Cof E
Church of England
Cof E
Church of England
Cof E
Church of England
Cof E
Christian way
Cof E
Church of England
Cof E
Christian way
Cof E
Church of England
Cof E
Christian way
Cof E
Church of England
Cof E
Christian way
Cof E
Church of England
Cof E
Christian way
Cof E
Church of England
Cof E
Christian way
Cof E
Church of England
Cof E
Christian way
Cof E
Church of England
Cof E
Christian way
Cof E
Church of England
Cof E
Christian way
Cof E
Church of England
Cof E
Christian way
Cof E
Church of England
Cof E
Christian way
Cof E
Church of England
Cof E
Christian way
Cof E
Church of England
Cof E
Christian way
Cof E
Church of England
Cof E
Christian way
Cof E
Church of England
Cof E
Christian way
Cof E
Church of England
Cof E
Christian way
Cof E
Church of England
Cof E
Christian way
Cof E
Christian way
Cof E
Church of England
Cof E
Christian way
Cof E
Christian way
Cof E
Christian way
Cof E
Church of England
Cof E
Christian way
Cof E
Church of England
Cof E
Christian way
Cof E
Church of England
Cof E
Christian way
Cof E
Christian